
# Vectorbord® Circbord®

# VECTOR

#### Round Pads-Per-Hole with 0.042" Holes, .100" Grid




#### 8008 4.5"Hx6.5"L x .062" TH

0.100" grid, UNIQUE circuit pattern features full voltage and ground planes on both sides with isolated plated-thru holes. 0.080" solder pads and Surface Mount cap positions for discreet decoupling capacitors. Solder coated pattern.

Material: FR4

WW Terminals: T44, T46, T49, T68 Solder Terminals: T42-1

WW Socket Pin: R32




#### 8012 9.2"Hx11.0"L x .062" TH

0.100" grid Pad-Per-Hole Pattern. .042" holes plated thru with .080" isolated solder pad around each hole on both sides. 16-Pin DIP= 72

Material: FR4.

WW Terminals: T44, T46, T49, T68. Solder Terminals: T42-1, K24C

WW Socket Pin: R32



#### 8006 5.0"Hx13.25"L x.062" TH

0.100" grid Pad-Per-Hole Pattern copper plated-thru holes both sides .042" holes with .080" isolated solder pad around each hole on both sides

16-Pin DIP= 154

Material: FR4 Epoxy Glass WW Terminals: T44, T46, T49, T68

Solder Terminals: T42-1 WW Socket Pin: R32




#### 8013 10.5"Hx18.0"L x .062" TH

0.100" grid Pad-Per-Hole Pattern on both sides. Isolated 0.080" pads with 0.042" holes plated-thru copper. Unrestricted component placement.

Solder coated pattern 16-Pin DIP= 175 Material: FR4.

WW Terminals: T44, T46, T49, T68.


Solder Terminals: T42-1 WW Socket Pin: R32



#### 8016-1 6.0"H x 6.0"L x .062" TH

0.100" grid Pad-Per-Hole Pattern on one side only, 0.042" holes Small economical size. Solder coated pattern Material: FR4 WW Terminals: T44, T46, T49, T68

Solder Terminals: T42-1 WW Socket Pin: R32




# 106P106-1 10.6"Hx10.6"L .062"TH

0.100" grid Pad-Per-Hole & peripheral Ground Plane on both sides .042" holes not plated thru with .080" isolated solder pad around each hole 16-Pin DIP= 275

Material: CEM-1

WW Terminals: T44, T46, T49, T68 Solder Terminals: T42-1

WW Socket Pin: R32



### 8016 6.0"H x 9.0"L x .062" TH

0.100" grid Pad-Per-Hole Pattern on both sides, 0.042" holes plated-thru copper. Solder coated pattern 16-Pin DIP capacity = 165 Material: FR4



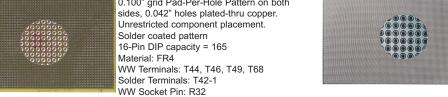
# 106P180-4 10.5"Hx18.0"Lx.062"TH

0.100" grid Pad-Per-Hole Pattern on both sides. Etched ground plane surrounds 0.080" pads on both sides. 0.042" holes plated-thru copper. Unrestricted component placement. Solder coated pattern.

16-Pin DIP = 175 Material: FR-4

WW Terminals: T44,T 46, T49, T68

Solder Terminals: T42-1 WW Socket Pin: R32



## Square Pads-Per-Hole with 0.042" Holes, .100" Grid



#### 106P70-4 7.0"H x 10.6"L x.062"TH

0.100" grid Pad-Per-Hole Pattern on both sides. Etched ground plane surrounds 0.080" pads on both sides. 0.042" holes plated-thru copper. Solder coated pattern.

16-Pin DIP= 175 Material: FR4

WW Socket Pin: R32

WW Terminals: T44, T46, T49, T68 Solder Terminals: T42-1



# 8003 4.50"Hx6.50"L x.062" TH

0.100" grid Pad-Per-Hole Pattern & peripheral Ground Plane on one side only Single-sided with no etch & plating on reverse side .042" holes not plated thru .085" square isolated solder pad 16-Pin DIP= 60 Material: CEM-1

WW Terminals: T44, T46, T49, T68 Solder Terminals: T42-1

WW Socket Pin: R32

www.vectorelect.com 800-423-5659